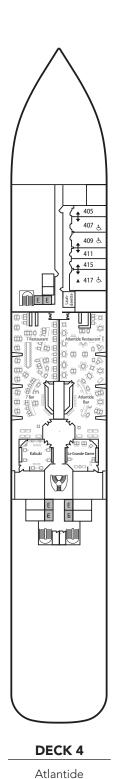
SILVER MUSE – Deck Plans

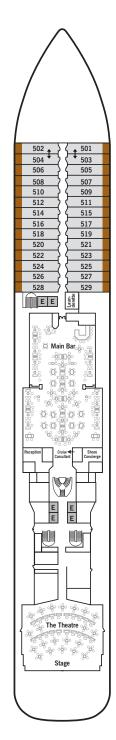


Restaurant 7

Kabuki

Le Grande Dame

by Relais & Châteaux



DECK 5

Reception/ **Guest Relations** Shore Concierge Main Bar The Theatre **Cruise Consultant**

DECK 6 The Spa at Silversea Beauty Salon

The Fitness Centre

602 604 606

608 7

610 612

614

616

618

620

622

624

626 628

▲ 630 ▲ 632

EE.

▲ 634 636

652 654 656

658 660

▲ 662

Ń

Beauty Salon

E E Е

田

601 603 605

607

609

611 615

617

619

621 623

625

627 629

635 🛦

659 661

663 🔺

Laun-derette

DECK 7 La Terrazza Restaurant 8

\$705 707

709

711

715

717

719

721

723

725

727

729

731

733

1735 ▲

739 🛦

741

743

745

747

749

751

753

755

757

759

761

763

765

767 🛦

þ

806 808

810 812

814

816 818

820

822

▲832 ▲834

EE

838

840

842 844

846 848

850

852

854

856

858

860

862

E

Ĕ,

Boutiqu

▲864

▲ 836

\$805 807

809 811

815

817

819

821

823

\$833▲ \$835▲

837 🛦

839

841

843

845

847

849

851

853

855

857

859

861

863

865▲

Laund -erette

906 **1**

910

912

914

916

918

920

922

924

926

928

<mark>▲</mark> 930

EE

▲ 932

▲ 934

▲ 936

940

▲ 944

946

905

907 ▲

909

911

915

917

919

921

923

925

927

929

931

933

935

937

<mark>₄ 9</mark>41

943

945

+ 047

lerette

706 708

710

712

714

716

718 720

722

724

726

728

730

732

▲ 734 ▲ 736

▲ 738

740

742

744

746

748 750

752

754

756

758

760

762

764

▲ 766

٦Ū

EE (

DECK 8 The Connoisseur's Corner Boutiques The Library Conference/ Card Room

20 30 30

DECK 9

The Panorama Lounge Children's Room &

Outdoor Area

DECK 10

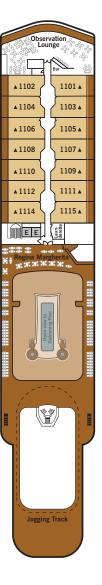
Pool Whirlpools Hot Rocks Pool Bar & Grill Whirlpool Area

٢	
٦	/
	▲ 1002 1001 ▲
	▲1004 1003 ▲
	▲ 1006 1005 ▲
	▲ 1008 1007 ▲
	▲ 1010 1009 ▲
	Pool Bar Hot Rocks
	Whithead Arra
	Whirlpool Area

IIII

11-1-





SUITE CATEGORIES

Owner's Suite	
Grand Suite	
Royal Suite	
Silver Suite	
Deluxe Veranda Suite	
Superior Veranda Suite	
Classic Veranda Suite	

SPECIFICATIONS

Crew
Officers European
Guests
Tonnage
Length
Width 86 Feet / 27 Metres
Speed
Passenger Decks
3rd Guest Capacity 🔺
Connecting Suites \ldots
Wheelchair Accessible Suites 🕏
407, 409, 417
Built
Registry

DECK 11

The Observation Lounge Regina Margherita Jogging Track

Suite diagrams shown are for illustration purposes only and may vary from actual square footage. Please refer to suite specifications for square footage.

SILVER MUSE – Suite Diagrams

All suites feature:

- Dedicated Butler service • Refrigerator and bar setup stocked with your preferences
- Bvlgari[®] bath amenities, plus a choice of other European brands • Pratesi[®] fine bed linens and down duvet covers



OWNER'S SUITE Available exclusively as a two-bedroom configuration.

1389 SQ FT / 129 M² (SUITES 944 & 945) 1281 SQ FT / 119 M² (SUITES 942 & 943)

INCLUDING VERANDA (129 SQ FT / 12 M²)

- Large teak veranda with patio furniture and floor-to-ceiling glass doors; bedroom two has additional large picture window
- Living room with sitting area; bedroom two has additional sitting area
- Separate dining area
- Twin beds or king-sized bed; bedroom two has additional twin beds or gueen-sized bed
- Marbled bathroom with double vanity, separate shower and full-sized bath, plus a powder room; bedroom two has additional marbled bathroom with shower
- Walk-in wardrobe(s) with personal safe
- Vanity table(s) with hair dryer
- Writing desk(s)
- One 55" / 140 cm and one 42" / 106 cm flat-screen HD TV in main suite, plus two 42" / 106 cm flat-screen HD TVs in bedroom two
- Interactive Media Library
- Illy[®] Espresso machine
- Wall mounted mobile device chargers
- Direct-dial telephones
- Unlimited complimentary internet access





GRAND SUITE — DECK 8

Available as a one-bedroom configuration or as two bedrooms (as illustrated) by adjoining with a Veranda Suite.

ONE-BEDROOM: 1572 SQ FT / 146 M² INCLUDING VERANDA (570 SQ FT / 53 M²)

TWO-BEDROOM: 1970 SO FT / 183 M² INCLUDING VERANDA (635 SQ FT / 59 M²)

- Two teak verandas with patio furniture and floor-to-ceiling glass doors; bedroom two has additional veranda
- Living room with convertible sofa to accommodate an additional guest
- Sitting area; bedroom two has additional sitting area
- Separate dining area
- Twin beds or king-sized bed; bedroom two has additional twin beds or queen-sized bed
- Marbled bathroom with double vanity, separate shower and full-sized bath, plus a powder room; bedroom two has additional marbled bathroom with full-sized bath
- Walk-in wardrobe(s) with personal safe
- Vanity table(s) with hair dryer
- Writing desk(s)
- One 55" / 140 cm flat-screen HD TV in one bed, plus two additional 42" / 106 cm flat-screen HD TVs in bedroom two
- Interactive Media Library
- Illy[®] Espresso machine
- Wall mounted mobile device chargers
- Direct-dial telephones
- Unlimited complimentary internet access





GRAND SUITE — DECK 9

Available as a one-bedroom configuration or as two bedrooms (as illustrated) by adjoining with a Veranda Suite.

ONE-BEDROOM: 1475 SQ FT / 137 M² INCLUDING VERANDA (474 SQ FT / 44 M²)

TWO-BEDROOM: 1873 SO FT / 174 M² INCLUDING VERANDA (538 SQ FT / 50 M²)

- Two teak verandas with patio furniture and floor-to-ceiling glass doors; bedroom two has additional veranda
- Living room with convertible sofa to accommodate an additional guest
- Sitting area; bedroom two has additional sitting area
- Separate dining area
- Twin beds or king-sized bed; bedroom two has additional twin beds or queen-sized bed
- Marbled bathroom with double vanity, separate shower and full-sized bath, plus a powder room; bedroom two has additional marbled bathroom with full-sized bath
- Walk-in wardrobe(s) with personal safe
- Vanity table(s) with hair dryer
- Writing desk(s)
- One 55" / 140 cm flat-screen HD TV in one bed, plus two additional 42" / 106 cm flat-screen HD TVs in bedroom two
- Interactive Media Library
- Illy[®] Espresso machine
- Wall mounted mobile device chargers
- Direct-dial telephones
- Unlimited complimentary internet access





ROYAL SUITE

Available as a one-bedroom configuration or as two bedrooms (as illustrated) by adjoining with a Veranda Suite.

ONE-BEDROOM: 1130 SQ FT / 105 M² INCLUDING VERANDA (129 SQ FT / 12 M²)

TWO-BEDROOM: 1528 SQ FT / 142 M² INCLUDING VERANDA (194 SQ FT / 18 M²)

- Large teak veranda with patio furniture and floor-to-ceiling glass doors; bedroom two has additional veranda
- Living room with convertible sofa to accommodate an additional guest
- Sitting area; bedroom two has additional sitting area
- Separate dining area
- Twin beds or king-sized bed; bedroom two has additional twin beds or queen-sized bed
- Marbled bathroom with double vanity, separate shower and full-sized bath, plus a powder room; bedroom two has additional marbled bathroom with full-sized bath
- Walk-in wardrobe(s) with personal safe
- Vanity table(s) with hair dryer
- Writing desk(s)
- One 55" / 140 cm flat-screen HD TV in one bed, plus two additional 42" / 106 cm flat-screen HD TVs in bedroom two
- Interactive Media Library
- Illy[®] Espresso machine
- Wall mounted mobile device chargers
- Direct-dial telephones
- Unlimited complimentary internet access



SILVER SUITE

Available as one or two bedroom configurations (as illustrated). Silver Suites can accommodate between three to five guests.

INCLUDING VERANDA (129 SQ FT / 12 M²) TWO-BEDROOM: 1119 SQ FT / 104 M²

- Teak veranda with patio furniture and floor-to-ceiling glass doors
- Living room with convertible sofa to accommodate an additional guest
 - Sitting area
 - Separate dining area • Twin beds or king-sized bed
 - Marbled bathroom with double vanity, full-sized bath, separate shower; bedroom two has addional marbled bathroom with full-sized bath
 - Walk-in wardrobe with personal safe
- Vanity table with hair dryer
- Writing desk
- HD TVs in bedroom two

- Premium mattresses
- Pillow menu
- Plush Etro[®] bathrobes and slippers



ONE-BEDROOM: 786 SQ FT / 73 M² INCLUDING VERANDA (129 SQ FT / 12 M²)

- Two 42" / 140 cm flat-screen HD TV in main suite, plus two 42" / 106 cm flat-screen
- Interactive Media Library
- Illy[®] Espresso machine
- Wall mounted mobile device chargers
- Direct-dial telephone
- Unlimited complimentary internet access

- Personalised stationery
- Umbrella



DELUXE VERANDA SUITE SUPERIOR VERANDA SUITE **CLASSIC VERANDA SUITE**

Some Veranda Suites accommodate three guests. Deluxe Verandas offer preferred central location with identical accommodations to Classic and Superior Verandas.

387 SQ FT / 36 M² INCLUDING VERANDA (64 SQ FT / 6 M²)

- Teak veranda with patio furniture and floor-to-ceiling glass doors
- Sitting area
- Twin beds or queen-sized bed
- Marbled bathroom with vanity. full-sized bath, separate shower
- Walk-in wardrobe with personal safe
- Vanity table with hair dryer
- Writing desk
- Two 42" / 106 cm flat-screen HD TVs
- Interactive Media Library
- Wall mounted mobile device chargers
- Direct-dial telephone
- One hour of complimentary internet access per guest per day



